EX90-SERIES

ELECTROMAGNETIC INSERTION FLOW SENSOR





APPLICATIONS

Municipal water
Water/Wastewater
treatment
Reuse/Reclaim water
Industrial processes
Cooling towers
Pump towers
Dewatering

Features

- No moving parts
- Economical
- Durable
- Easy to install
- Easy to maintain
- Pulse output standard
- 5 year battery life
- NSF/ANSI Standard 61
- Data logging (Optional)
- 4-20mA (Optional)
- Sensus Smart Output (Optional)
- Modbus Output (Optional)
- Telemetry ready for wireless meter reading. Solutions available now by our sister company SGNALFIRE

The **EX90-series** battery powered, insertion electromagnetic flow meter is designed for use with conductive fluids in 4"–12" pipe. The EX90's stainless steel body allows the meter to operate in a wide range of temperatures, pressure, and corrosive or dirty environments.

The EX90 is highly suitable for difficult applications. With no moving parts, these meters can be used in "dirty water" applications where debris would foul a mechanical meter. If the EX90 meter is used with a programmable controller, the output signal can be fed direct, with no other conditioning required.

Rate and total units can be set via the front panel touch key pad by the user. Bidirectional flow is standard with totals available in forward total, reverse total, net total, batch forward total and batch reverse total.

The EX90 is commonly battery powered and an output cable is available for transmitting the output signals to remote devices. The EX90 includes a Seametrics saddle or weld-o-let which has been designed to accommodate a wide range of pipe sizes and types while ensuring correct placement of the meter in the pipe.

The EX90 can be connected to external DC power and while Modbus is an option on all versions, 4-20mA is available on external DC powered versions only.

Contact Your Supplier





253.872.0284 seametrics.com

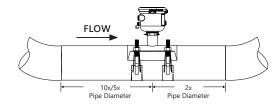


Specifications*

Pipe Size		4" to 12"					
Materials	Sensor Body	316 SS					
	Electrodes	Hastelloy					
	Housing	Powder-coated diecast aluminum					
	Electrode Cap						
	O-Ring						
Temperature	Operating	10° to 140° F (-12° to 60° C)					
	Storage	-40° to 158° F (-40° to 70° C)					
	Fluid Temp.	32° to 200° F (0° to 93° C)					
Pressure		200 psi (14 bar)					
Flow Rate		0.5 - 4.5 m/sec (1.64 - 14.8 ft/sec	(Low flow cutoff.	15 m/sec; .49 ft/sec)			
Calibration Accuracy	0.5 - 4.5 m/s (1.64-14.76 ft/sec)	1/ 2% of reading					
	0.3 - 0.5 m/sec (0.98 - 1.64 ft/sec)	+/- (2% of reading + 0.25% of full scale)					
Display	Туре	128x64 dot-matrix LCD					
	Digits	5 Digit Rate		8 Digit Total			
	Units	Rate Volume Units	Rate Time Units	Total Volume Units			
	Please Note: All meters are factory set for gallons per minute (GPM) rate and acre foot total. If other units are required, they can be set in the field.	Gallons Liters Barrels (42 gallons) Cubic Feet Cubic Meters Million Gallons ¹ Mega Liters ¹ Imperial Gallons Million Imperial Gallons ¹	Second Minute Hour Day	Gallons Gallons x 10 Gallons x 100 Gallons x 1000 Million Gallons Liters Kilo Liters Mega Liters Barrels (42 gallons) Cubic Meters	Cubic Meters x 1000 Cubic Feet Cubic Feet x 1000 Million Cubic Feet Imperial Gallons Imperial Gallons x 1000 Million Imperial Gallons Acre Inch Acre Foot Fluid Ounce		
	Bidirectional	Forward Total, Reverse Total, Net Total, Batch Forward Total, Batch Reverse Total ²					
Power		One lithium 7.2V 'D' size battery pack, replaceable. DC Power available for 4-20mA output meters					
Scaled Pulse	Signal	Current sinking pulse, isolated, 36 Vdc at 10 mA max					
Output	Pulse Rates	User-scalable from 0.1 to 99,999.9 volume units/pulse. Pulse width varies with output frequency, 150 pulses/sec max					
Options	4-20Ma Current Loop	p Isolated, passive, 24Vdc, 650 Ω maximum current loop (External DC powered units only)					
	Serial Communications	Isolated, asynchronous serial RS485, Modbus® RTU protocol					
	Sensus Smart Output Connects to Sensus SmartPoint						
Cable	Optional Output Cable	20ft (6m) standard length polyurethane jacketed cable—for power and outputs. (Lengths up to 200' (60 m) available.)					
Conductivity		>20 microSiemens/cm					
Empty Pipe Detection		Hardware/software, conductivity-based					
Regulatory		Certified to NSF/ANSI Standard 61 and NSF 372					
Environmental		IP67					

Modbus is a registered trademark of Schneider Electric.

² Forward & reverse flow totals are non-resettable. Batch forward total & batch reverse total can be reset. Kynar is a registered trademark of Arkema, Inc.



Upstream straight pipe is selected during initial setup. Upstream options are 5X or 10X the diameter and are based on the amount of straight pipe available in either new or propeller meter replacement installation. Downstream straight pipe requirement is 2X the diameter. See programming setup for details.

253.872.0284 seametrics.com

Specifications subject to change. Please consult our website for the most current data (seametrics.com). Rate Time Unit is available in Day only.



Features



Quickly and easily change Total Volume Units, Flow Rate Units, Pulse Output Scaling, and many other settings using the two light sensor button controls on the display panel.



Battery Powered

Bidirectional Flow Reading

· Modbus Output (Optional)

- Pulse Scaled Output

Built-in Data Logger (Optional)

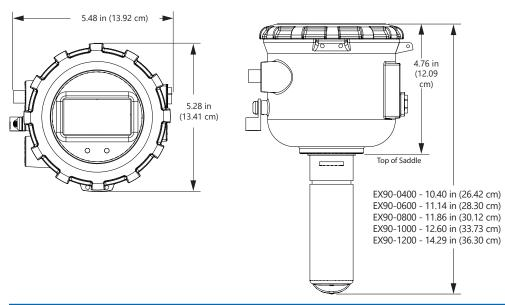
Sensus Smart Output (Optional)

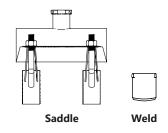
4-20mA Output (Optional*)
*Available on DC Powered Version

Flow Range*

Nominal Pipe Size	4"	6"	8″	10"	12"
Low Flow Cutoff GPM	19.3	43.11 2.72	77.1	120.5	173.5
Low Flow Cutoff LPS	1.22		4.86	7.6	10.95
Min GPM	64.3	144.6	257	401.6	578.3
Min LPS	4.1	9.1	16.2	25.3	36.5
Max GPM	578	1301	2313	3614	5204 328.3
Max LPS	36.5	82.1	145.9	228	

Dimensions





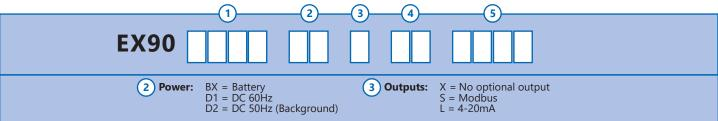
Saddle Size	Saddle Range	Carbon or 316 SS Weld Fitting	
4"	4.00"- 4.90"	4"	
6"	6.00"- 6.90"	6"	
8″	8.00" - 9.05"	8"	
10"	10.00" - 11.10"	10"	
12"	12.10" - 13.20"	12"	

Consult factory if your OD does not match.

253.872.0284 seametrics.com



How to Order Worksheet



Saddle Included

Size	Power	Optional Output (Comes standard with one pulse output)		Options		ver/Output Cable Must select one)
-0400 4"	-BX	-X (requires 4-pin cable for pulse output)	-XX	None	0000 No Cable	(Cable required for power/output)
-0600 6"		-\$ (requires 8-pin cable)	-01	Data Logger	4 Conductor	8 Conductor
-0800 8"			-02	Sensus Smart Output	0064	0068 6 meter (20 ft)
				(Includes 6' Cable)	0154	0158 15 meter (50 ft)
-1000 10"	-D1	-L (requires 8-pin cable)	1		0304	0308 30 meter (100 ft)
-1200 12"	-D2				0454	0458 45 meter (150 ft)
	"				0604	0608 60 meter (200 ft)

Order with Weldolet (Select weldolet type below)

Size	Power	Optional Output (Comes standard with one pulse output)	Options	1	er/Output Cable Aust select one)
-040R 4"	-BX	-X (requires 4-pin cable for pulse output)	-XX None	0000 No Cable	(Cable required for power/output)
-060R 6"		-\$ (requires 8-pin cable)	-01 Data Logger	4 Conductor	8 Conductor
-080R 8"			-02 Sensus Smart Output	0064	0068 6 meter (20 ft)
-100R 10"			(Includes 6' Cable)	0154	0158 15 meter (50 ft)
	-D1	-L (requires 8-pin cable)		0304	0308 30 meter (100 ft)
-120R 12"	-D2			0454	0458 45 meter (150 ft)
				0604	0608 60 meter (200 ft)

Modbus is a registered trademark of Schneider Electric.

Note: All meters are factory set for gallons per minute (GPM) rate and gallons total. If other units are required, they can be programmed in the field.

Note2: Saddle included with meter

Note3: The EX90 -BX can be externally powered by connecting DC power with the power/output cable. Batteries then serve as backup power.

Note4: Battery life is shortened when using Modbus with battery powered units. Expected battery life is approximately 1 year, based on usage.

For chemical or fertilizer injection applications, the injection point must be placed downstream of the meter or far enough upstream for complete mixing to occur before the flow reaches the meter. (See fertigation technical bulletin on Seametrics website, seametrics.com.)

User is responsible for reviewing end use application with their supplier for product suitability.

WELDOLET #	DESCRIPTION
104122-04-CS	Weldolet Kit, Carbon Steel 4"
104122-04-SS	Weldolet Kit, Stainless Steel 4"
104122-06-CS	Weldolet Kit, Carbon Steel 6"
104122-06-SS	Weldolet Kit, Stainless Steel 6"
104122-08-CS	Weldolet Kit, Carbon Steel 8"
104122-08-SS	Weldolet Kit, Stainless Steel 8"
104122-10-CS	Weldolet Kit, Carbon Steel 10"
104122-10-SS	Weldolet Kit, Stainless Steel 10"
104122-12-CS	Weldolet Kit, Carbon Steel 12"
104122-12-SS	Weldolet Kit, Stainless Steel 12"

