AG3000 SERIES FLANGED MAGMETER





RIGHT METER FOR
Irrigation
Chemigation
Agricultural automation
Well usage monitoring
Dairy lagoons

Aquaculture

Features

- Easy setup
- Minimal straight pipe
- Mounted or remote display
- Tamper-evident seal
- IP68 rated
- No moving parts
- Five year battery life
- Data logging (Optional)
- Sensus smart output (Optional)
- Telemetry ready for wireless meter reading. Solutions available now by our sister company SIGNALFIRE

The **AG3000** Series is a spool-type electromagnetic flowmeter for use in irrigation applications in 2" to 12" pipe. With no moving parts, these meters provide unobstructed flow and are resistant to wear from debris found in ground or surface water. Little maintenance is required because there are no bearings to wear out or propellers to stop turning. Minimal straight pipe requirements allow AG3000 meters to be used in piping configurations where there is little space between the meter and an elbow.

The standard AG3000 is battery powered with an available pulse output. Both rate and total indication are displayed. Bidirectional flow reading is standard with totals available in forward, reverse, net flow, batch forward flow, and batch reverse flow.

The AG3000 is also available in either AC or DC powered versions, with battery backup. Pulse output is standard on all models, while 4-20mA passive current loop is also standard on the AG3000p. 4-20mA loop is optional on the AG3000 and AG3000r externally powered meters and Modbus® protocol outputs are optional on all models although battery life will be reduced if ordered on battery powered units. A power/output cable allows outputs for use with a variety of Seametrics displays and other controls for remote reading and telemetry applications.

The AG3000 Series is CE certified and IP68 for burial, or applications where the meter may be under water for prolonged periods of time. All meters are provided with a security seal to protect against unauthorized access. The seal can be broken by an authorized agent, to change units of measure, pulse rate or replace the battery pack. The cable is field installed where external power is available and/or an output is needed.

Contact Your Supplier





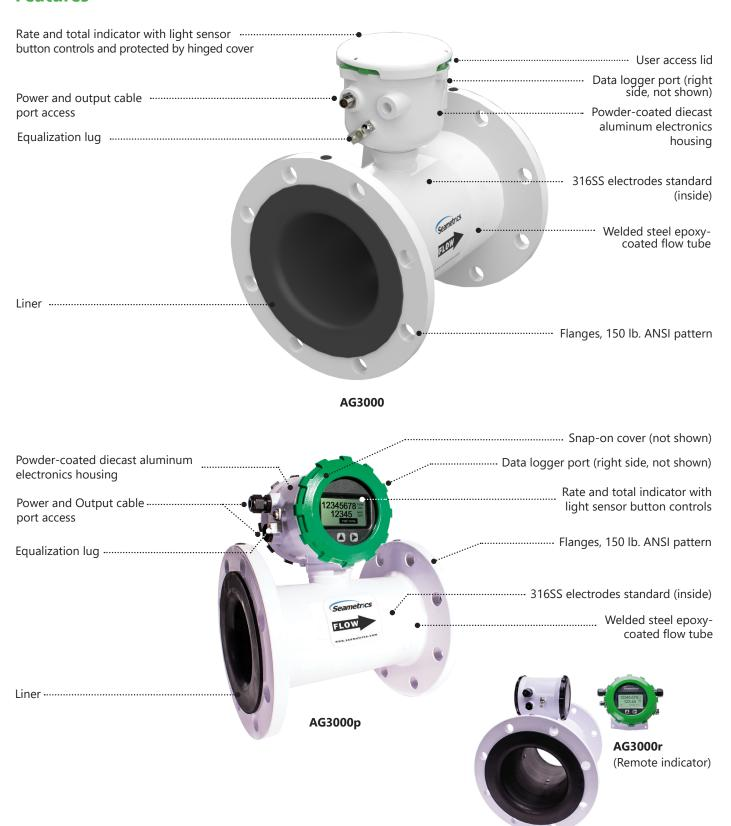


Your first replacement battery is on us. Just register your meter & call when needed!

253.872.0284 seametrics.com

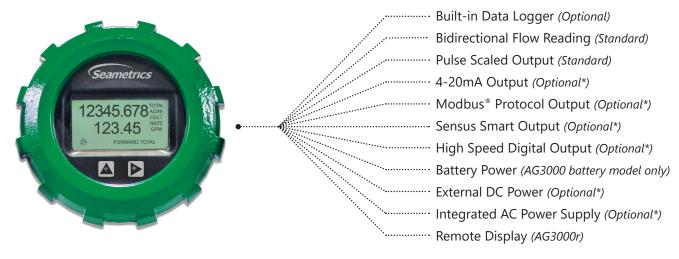


Features



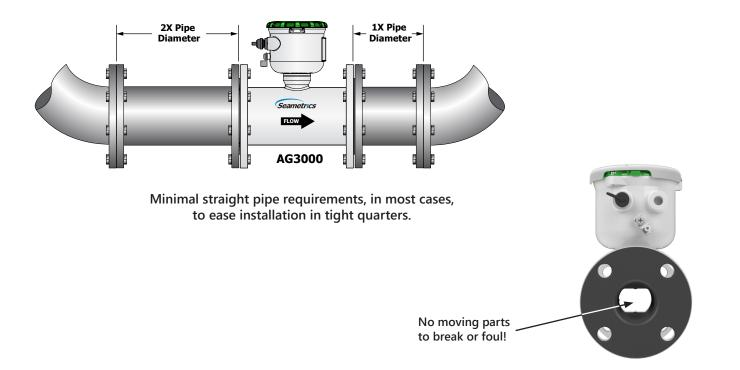


Features



Quickly and easily change Total Volume Units, Flow Rate Units, Pulse Output Scaling, and many other settings using the two light sensor button controls on the display panel.

* Some optional items only available on some configurations. See last page for further details.





Specifications

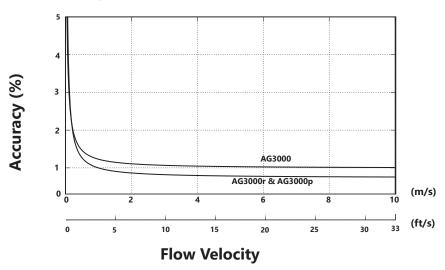
Pipe Sizes		2", 3", 4", 6", 8",	, 10", 12"						
Flanges		150 lb. ANSI Pa	ttern						
Pressure		150 psi (10.3 ba	ar) line pressure						
Temperature	Operating	10° to 140° F (-	·12° to 60° C)						
	Storage	-40° to 158° F (-40° to 70° C)							
Accuracy		±0.75% of reading on AG3000p and AG3000r (±1.0% AG3000), ±0.025% of full-scale flow from low flow cutoff to maximum flow rate of 10 m/sec							
Low Flow Cut	off	0.5% of maximum flow rate							
Material	Body (2"-12")	Welded steel, e	poxy-coated						
	Liner (2", 3", 4", 6" & 8")	Polyurethane/N	loryl®						
	Liner (10" & 12")	Santoprene flar	nge/Polypropylene l	iner body					
	Electronics Housing	Powder-coated	diecast aluminum						
	Electrodes	316 stainless st	eel standard/ Haste	lloy optional					
Display	Туре	128x64 dot-ma	trix LCD						
	Digits	5 Digit Rate			8 Digit Total				
	Units	Rate Volume U	nits	Rate Time Units	Total Volume Ur	nits			
	Please Note: All AG3000 meters are factory set for gallons per minute (GPM) rate and acre feet total. If other units are required, they can be set in the field.	Gallons Liters Barrels(42 gal) Cubic Feet Cubic Meters	Million Gallons ² Mega Liters ² Imperial Gallons Million Imperial Gallons ²	Second Minute Hour Day	Gallons Gallons x 10 Gallons x 100 Gallons x 1000 Million Gallons Liters Kilo Liters Mega Liters	Barrels (42 gal) Cubic Meters Cubic Meters x 1000 Cubic Feet Cubic Feet x 100 Cubic Feet x 1000 Second Foot Day Million Cubic Feet	Acre Feet Acre Inches Imperial Gallons Imperial Gallons x 1000 Million Imperial Gallons Fluid Ounces		
	Bidirectional ¹	Forward Total, I	Reverse Total, Net To	otal, Batch Forwar	d Total, Batch Rev	verse Total ³			
Power	DC Power	9-36 Vdc @ 250 mA max, 30 mA average							
	Battery Backup (Not for use as primary power)		nits: One lithium 7.2' nits: One 9V alkaline						
	AC Power	100-240Vac, 50/60Hz, 0.12A (AG3000p and AG3000r only)							
	Battery	One lithium 7.2	'V 'D' size battery pa	ack, replaceable. (/	4G3000 only)				
Scaled Pulse	Signal	Current sinking	pulse, isolated, 36	Vdc at 10 mA max	(
Output	Pulse Rates	minimum pulse	rom 0.1 to 99,999.9 width of 2.5 ms, 20 pulses/sec max.	volume units/puls 00 pulses/sec max	se. Pulse width is . For battery opt	one-half of pulse po ion meters, pulse wi	eriod with dth varies with		
Options	4-20mA Current Loop	Isolated, passiv	e, 24Vdc, 650 Ω max	ximum current loc	р				
	High Speed Digital	Isolated, open	collector, 24 Vdc (AG	3000p only)					
	Serial Communications	Isolated, asynch	nronous serial RS48	5, Modbus® RTU	protocol				
	Sensus Smart Output	Connects to Se	nsus SmartPoint						
Cable	Power/Output Cable	20ft (6m) standard length polyurethane jacketed cable—for power and outputs (lengths up to 200' available).							
	Remote Display Cable	20ft (6m) standard length polyurethane jacketed cable—for connection between meter and remote display (lengths up to 200' available). (iMAG 4700r)							
Conductivity		>20 microSiemens/cm							
Empty Pipe D	etection	Hardware/softv	vare, conductivity-b	ased					
Regulatory		C € (EN 61326)	, CSA/CUS ॄ € ®						
Environmenta	al	NEMA 6P, IP68	(10ft (3m) depth, co	ontinuously)					
		NEMA 6P, IP68 (10ft (3m) depth, continuously)							

Modbus is a registered trademark of Schneider Electric.

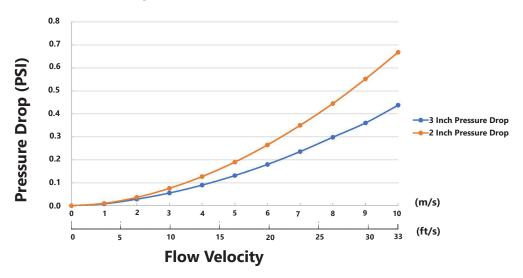
- * Specifications subject to change. Please consult our website for the most current data (www.seametrics.com).
- ¹ If forward and reverse flow data needs to be sent to another device, either the Digital or Modbus output is required.
- ² Rate Time Unit is available in Day only.
- ³ Forward and reverse flow totals are non-resettable. Batch forward and batch reverse totals can be reset.



AG3000 Accuracy



2" & 3" Pressure Drop Curve (No Pressure Drop 4"-12")

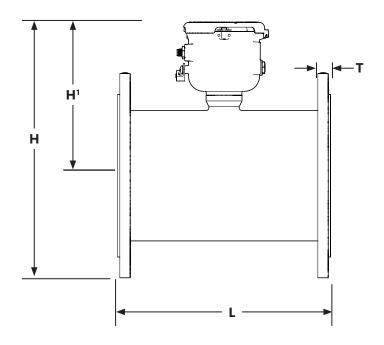


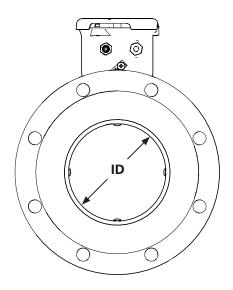
Flow Rate (2" - 12")

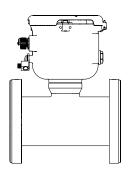
Pipe Size (Inches in diameter)	2"	3″	4"	6"	8"	10"	12"
Max Flow Rate (Gallons/Minute)	321	722	1285	2891	5140	8031	11565
Cut-off (min) Flow Rate (Gallons/Minute)	2	4.0	6.43	14.46	25.70	40.15	57.82
Max Flow Rate (Liters/Second)	20.25	46	81	182	324	507	730
Cut-off (min) Flow Rate (Liters/Second)	0.13	0.23	0.41	0.91	1.62	2.54	3.65
Max Flow Velocity (Meters/Second)	10	10	10	10	10	10	10

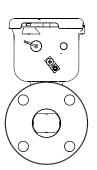


Dimensions - AG3000









AG3000	L H¹ H		7	Г	ı	ID		Shipp Wei	oing ght				
Meter Size	inch	mm	inch	mm	inch	mm	inch	mm	inch	mm	#	lbs	Kg
2"	7.9	200	7.58	193	10.58	268.73	.62	15.7	1.76*	45*	4	20	9
3″	7.9	200	8.08	206	11.83	300.48	.62	15.7	2.68*	68*	4	26	11.8
4"	10.12	257	8.33	211	12.83	325.88	.62	15.7	3.12	79	8	33	15
6"	12.09	307	9.14	231	14.64	371.86	.69	17.5	5.05	128	8	49	22
8"	14.14	359	10.14	257	16.89	429.01	.69	17.5	6.44	164	8	70	32
10"	18.08	459	11.2	284	19.2	487.68	.69	17.5	8.61	219	12	130	59
12"	19.68	500	12.2	310	21.7	551.18	.81	20.6	10.55	268	12	170	77
Flanges	Standard ANSI 150 lb. drilling										Cable	1 lb.	

Note: 'L' dimension is total from liner face to liner face. Factory installed grounding rings (not available for 2'' & 3'' meters) add 0.25'' to each flange for a total lay length increase of 0.50''

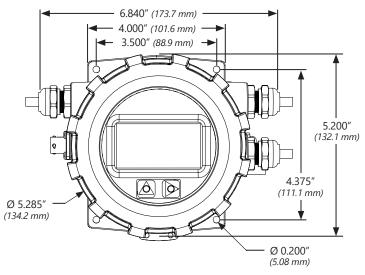
*Average ID

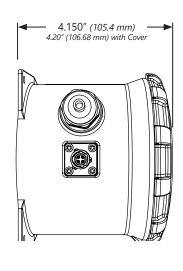


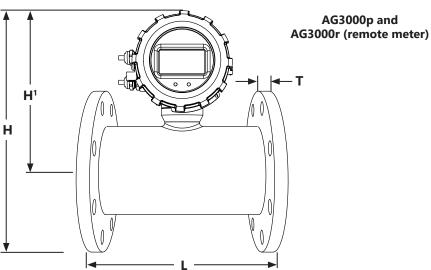
Dimensions - AG3000r and AG3000p

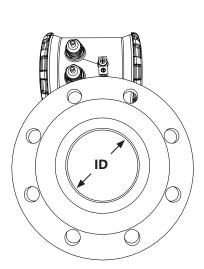
AG3000r (remote display)

AG3000p and







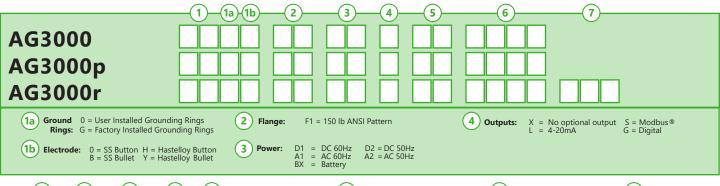


				11	١.		١,	-		ID	Bolt		Shipping	Weight	
AG3000		•	H¹		н		. '		·	ID.	Holes	AG3000p		AG3000r	
Meter Size	inch	mm	inch	mm	inch	mm	inch	mm	inch	mm	#	lbs	Kg	lbs	Kg
2"	7.9	200	7.8	198	10.8	274	.62	15.7	1.76*	45*	4	21	9.5	22	10
3"	7.9	200	8.35	212	12.1	307	.62	15.7	2.68*	68*	4	27	12.3	28	12.7
4"	10.12	257	8.6	218	13.1	332	.62	15.7	3.12	79	8	34	15.5	43	19.5
6"	12.09	307	9.4	239	14.9	378	.69	17.5	5.05	128	8	50	22.5	59	27
8"	14.14	359	10.4	264	17.15	435	.69	17.5	6.44	164	8	71	32	78	35
10"	18.08	459	11.5	292	19.5	495	.69	17.5	8.61	219	12	130	59	135	61
12"	19.68	500	12.5	317	22	559	.81	20.6	10.55	268	12	170	77	175	79
Flanges	Standa	rd ANSI	150 lb. dı	rilling									Cable	1 lb.	

Note: 'L' dimension is total from liner face to liner face *Average ID



How to Order Worksheet



_		_1)_	1a 1b 2 3 -		_3_			6	
	isplay)	Size	Grounding Rings	Electrode	Flange	Power	Optional Output ² The AG3000 comes standard with one pulse output	Options	DC Power/Output Cable (Must select one)
	AGSUUU (Integrated D	2" 02 3" 03 4" 04 6" 06 8" 08	0 G⁵	0 H⁴ B⁴ Y⁴	F1	D1 D2	X (requires 4 conductor cable for DC power & output) L (requires 8 conductor cable for DC power & output) S (requires 8 conductor cable for DC power & output)	XX None 01 Data Logger 02 Sensus Smart Output (Includes 6' Cable)	0000 No Cable (Cable required for power/output) 4 Conductor 8 Conductor 0064 0068 6 meter (20 ft) 0154 0158 15 meter (50 ft) 0304 0308 30 meter (100 ft) 0454 0458 45 meter (150 ft) 0604 0608 60 meter (200 ft)
•	1	10" 10 12" 12				ВХ	X (requires 4 conductor cable for pulse output) S (requires 8 conductor cable for output) ³		0004 0008 00 meter (200 ft)

	Display)	Size	Grounding Rings	Electrode	Flange	Power ¹	Optional Output ² The AG3000p comes standard with 4-20mA and one pulse output	Options		DC Power/Output Cable 8 conductor (Must select one)
	op (integrated	2" 02 3" 03 4" 04 6" 06	0 G⁵	0 H ⁴ B ⁴ Y ⁴	F1	D1 D2	X (requires single cable for DC power & output) S (requires dual cable for DC power & output) G ⁶ (requires dual cable for DC power & output)	XX None 01 Data Logger 02 Sensus Smart Output (Includes 6' Cable)	-0000 Single 006S 015S 030S	No Cable (customer will supply) Dual 006D 6 meter (20 ft) 015D 15 meter (50 ft) 030D 30 meter (100 ft)
00000	dooocay	8" 08 10" 10 12" 12				A1 A2	X (requires single cable for output) S (requires single cable for output) G ^c (requires single cable for output)		045S 060S	045D 45 meter (150 ft) 060D 60 meter (200 ft)

(malan)	Size		Size Grounding Electrode Flan		Flange	Power ¹	Optional Output ² The AG3000r comes standard with one pulse output One Option from 4 or one option from 5 can be selected	Options	DC Power/Output Cable 6 conductor (Must select one)	Remote Display Cable 6 conductor (Must select one)	
1000E VB-000	(Nelliote	2" 3" 4" 6"	02 03 04 06	0 G⁵	0 H ⁴ B ⁴ Y ⁴	F1	D1 D2	X (requires single cable for DC power and output) L (requires single cable for DC power and output) S (requires dual cable for DC power and output) X (requires single cable for output)	XX None 01 Data Logger 02 Sensus Smart Output (Includes 6' Cable)	0000 No Cable (customer will supply) Single Dual 006S 006D 6 meter (20 ft) 01S 01SD 15 meter (50 ft) 02SD 20 meter (100 ft)	006 6 meter (20 ft) 015 15 meter (50 ft) 030 30 meter (100 ft) 045 45 meter (150 ft) 060 60 meter (200 ft)
7	`	8" 10" 12"	08 10 12				A2	L (requires single cable for output) S (requires single cable for output)		030S 030D 30 meter (100 ft) 045S 045D 45 meter (150 ft) 060S 060D 60 meter (200 ft)	I

Modbus is a registered trademark of Schneider Electric.

Note: All AG3000 meters are factory set for gallons per minute (GPM) rate and acre feet total. If other units are required, they can be programmed in the field.

User is responsible for reviewing end use application with their supplier for product suitability.

¹ AC meters come with a 1.8 meter (6 ft) AC power cable.
² You can choose up to one additional output.
³ Battery life is shortened when using Modbus with battery powered units. Expected battery life is approximately 1 year, based on usage.
⁴ Available for 4" - 12" meters only.
⁵ Installed grounding rings are not available on 2" and 3" meters. Factory installed grounding rings includes installed gaskets. Installed grounding rings add 0.25" to each flange for a total lay length increase of 0.50"
⁶ Sensus Smart Output option not available with Digital output